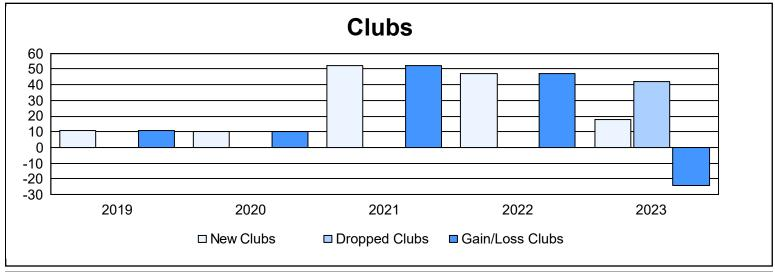
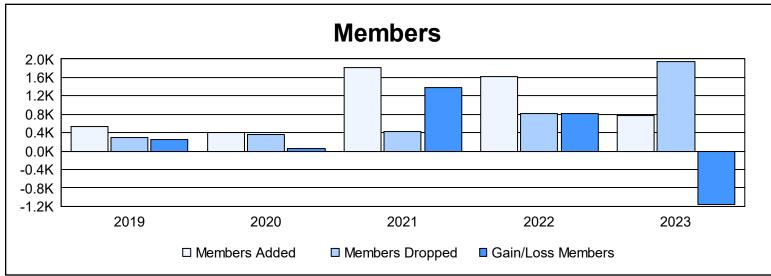
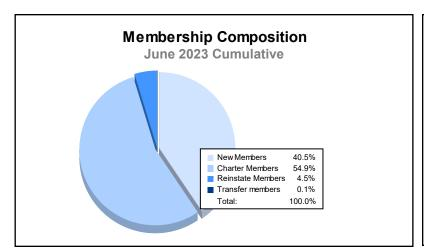
District 325 P

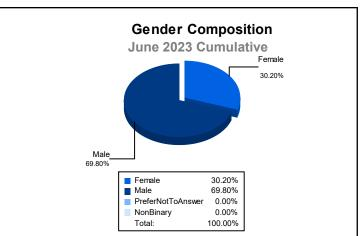
As of June 2023 Cumulative

Year	New Clubs	Dropped Clubs	Gain/ Loss Clubs	New Members	Charter Members	Reinstate Members	Transfer Members	Total Member Added	Total Members Dropped	Gain/ Loss Members
2018-2019	11	0	11	199	313	26	0	538	291	247
2019-2020	10	0	10	143	254	9	1	407	355	52
2020-2021	52	0	52	509	1,284	9	3	1,805	415	1,390
2021-2022	47	0	47	551	1,057	11	6	1,625	809	816
2022-2023	18	42	-24	312	423	35	1	771	1,934	-1,163
Average	28	8	19	343	666	18	2	1,029	761	268









MBR0065 Page 2 of 2 5/10/2024 0:29:48PM